


- cointelegraph.com
- Always open v
- Price range · £

Photos See All Photos

















Cointelegraph

1 h ⋅ 😵

Threat momentum: A historic month for #BTC as it logs its most significant monthly candle at a USD 20K value.

https://cointelegraph.com/.../bitcoin-20k-monthly-candle...

Bitooin N	forthly retu	ims(%)										
BTC :	Daily returns(%) Weekly returns(%)			Horifiliy returns(%) Quarter		rly return s(%)						
Time	January	February	March	April	May	June	July	August	September	October	November	December
2024	+0.62%	+53.55%	+0.32%									
2023	+39.63%	+0.05%	-22.96%	42.81%	-6.98%	+11.98%	4.02%	-11.29%	+3.51%	+28.52%	+8.81%	+12.15%
2022	-16.88%	+12.21%	45.39%	-17.3%	-15.6%	-37,28%	+16.6%	-13,88%	-3.12%	45.58%	-16.23%	-3.55%
2021	+14.81%	+35,78%	(29,84%	-1.98%	-35.31%	-5.95%	+18,19%	+13.8%	7.03%	+39,93%	-7.11%	-18.9%
2020	+29.95%	-84%	-24.92%	+34.28%	+9.51%	-0.10%	+24.03%	+2.63%	-7.51%	+27.7%	+42.99%	+44.92%
2019	-8.5E%	+11.16%	+7.05%	+34.36%	+50.38%	+24.67%	-6.59%	-6.6%	-13.58%	+10.13%	-17.25%	-5.15%
2018	-25A1%	+0.47%	-32.85%	+33.63%	-18.99%	-14.62%	+20.96%	-9.27%	-5.58%	-3.83%	-88.57%	-5.15%
2017	-0.04%	+23.07%	-9.05%	+32.71%	+52.71%	+10.45%	+17.92%	+65,32%	-7.44%	+47,61%	+53.A8%	+38,89%
2016	-14.83%	+20.08%	-5.35%	+7.27%	+19,78%	+27.14%	-7.67%	-7.69%	16,04%	+14.71%	+5,42%	+30.8%
2015	-13.05%	+18.43%	-6.18%	-3728	-3.17%	+15.19%	+8.2%	-18,67%	+2.35%	+33.69%	+19.27%	+13.53%
2014	+10.53%	-31.13%	-17.25%	-1.6%	-39.46%	+2.2%	-9.69%	-17,95%	-19.01%	-12.99%	+12.82%	-15.11%
2013	144,65%	+81,77%	+172,78%	+50,01%	-8.56%	-29,89%	+9.8%	(30,42%	1.78%	+60.79%	1449.35%	-34.81%
Average	+1.35%	+15.66%	-12.94%	+15.50%	17.66%	-0.25%	+7.56%	+2,69%	-4.78%	+22.50%	+46,81%	+5.45%
Median	+0.27%	+15.37%	-2.03%	-7.27%	-3,13%	-2.21%	+7.60%	-7 29%	-5.51%	+27.70%	+8.81%	-3.55%














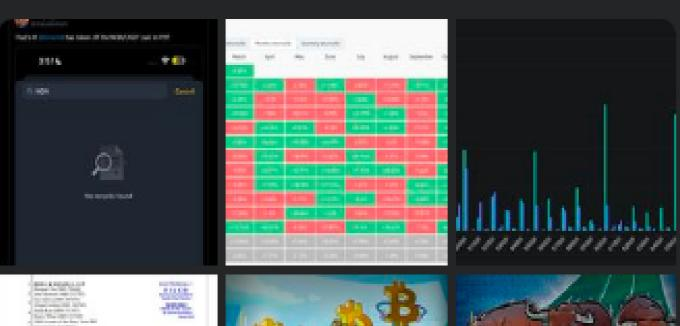




- cointelegraph.com
- Always open ~
- ❸ Price range £

Photos

See All Photos


















Cointelegraph

6 h ⋅ 🚱

#Ethereum layer-2 project Blast officially launched its mainnet on Feb. 29, unlocking \$2.3B worth of staked crypto. Around \$400M was promptly withdrawn from the network, potentially by airdrop hunters who were farming for a potential cut of Blast tokens.

#Blast #Layer2



COINTELEGRAPH.COM

Blast launches Ethereum L2 mainnet unlocking \$2.3B in

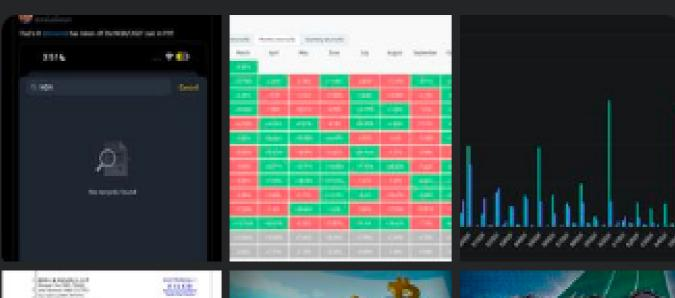
...



- cointelegraph.com
- Always open ~
- Price range £


Photos

See All Photos

















Cointelegraph

12 h · 😯

The #Bitcoin price hovers above \$62,000, buoyed by unprecedented net inflows and trading volumes in U.S. spot Bitcoin #ETFs recorded on Wednesday.



COINTELEGRAPH.COM

Bitcoin price holds above \$62K as ETFs see record volumes

Record ETF inflows and high liquidations accompanied Bitcoin pric...





® Unreal momentum: A historic month for #B1C as it logs its most significant monthly candle at a USD 20K value. dr https://cointelegraph.com/.../bitcoin-20k-monthly-candle... gl Li a a a xảy Lái. i ~ hs i fe it ị ita \$;MM 15 BTC BULL AWM GATHERS PACE - gminnenzmsnusmomm cin a KES 1 | 29 ee .90,75,834.87 @ 24 6@ 7a 9 Pr £ #Eihereum layer-2 project Blast officially launched tts mainnet on Feb. nee range- 29, unlocking \$2.3B worth of staked crypto. Around \$400M was promptly withdrawn from the network, potentially by airdrop hunters who were farming for a potential cut of Blast tokens. Photos See All Photos - : MA... mm"
IÍ LILHL 11H. batt os . _ SN UNG :
SRO AS ETC BULL RUM GATHERS PACE - gminnssormznunroma- : — EIXHI WSS} 48 hay en ni 190, 75,834.87 - — — i ie! ea Blast launches Ethereum L2 mainnet unlocking \$2.3B in